

ZXMR-UPLDD132 Series

16BB HALF-CELL N-Type Bifacial Double Glass
Monocrystalline PU Composite Framed PV Module

590-620W

22.93%

0.40%

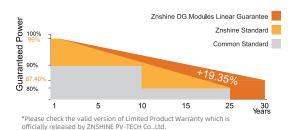
POWER RANGE

MAXIMUM EFFICIENCY

YEARLY DEGRADATION













IEC 61215/IEC 61730

ISO 14001: Environmental Managerment System

ISO 9001: Quality Managerment System

ISO45001: Occupational Health and Safety Managerment System

KEY FEATURES-



Ultra Low Carbon

CO₂ emissions only 10% of the AL frame.



High Insulation

PU composite frame: no grounding, reduce PID risk, improve safety, maintenance free.



High Anti PID

PU composite frame, Super Anti-PID performance.



High Anti-Glare

PU composite frame, Super Anti-Glare performance.



Better Weak Illumination Response

More power output in weak light condition, such as haze, cloudy, and early morning.



Corrosion Resistant

Excellent humidity and heat resistance, anti-salt spray corrosion, suitable for offshore PV stations and other highly corrosive fields.



TIER 1

Global, Tier 1 bankable brand, with independently certified advanced automated manufacturing.



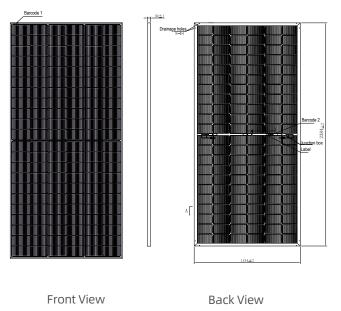
Natural Black Vision

Solar modules with a PU composite frame have a more uniform appearance and superior aesthetics.

^{*}As there are different certification requirements in different markets.please contact your local znshine sales representative for the specific certificates applicable to the products in the region in which the products are to be used.

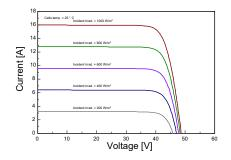


DIMENSIONS OF PV MODULE(mm)

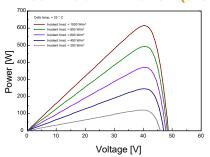


*Remark: customized frame color and cable length available upon request

I-V CURVES OF PV MODULE(615W)



P-V CURVES OF PV MODULE(615W)



ELECTRICAL CHARACTERISTICS | STC*

Nominal Power Watt Pmax(W)*	590	595	600	605	610	615	620
Maximum Power Voltage Vmp(V)	39.80	40.00	40.20	40.40	40.60	40.80	41.00
Maximum Power Current Imp(A)	14.83	14.88	14.93	14.98	15.03	15.08	15.13
Open Circuit Voltage Voc(V)	47.70	47.90	48.10	48.30	48.50	48.70	48.90
Short Circuit Current Isc(A)	15.75	15.80	15.85	15.90	15.95	16.00	16.05
Module Efficiency (%)	21.82	22.01	22.19	22.38	22.56	22.75	22.93

- *The data above is for reference only and the actual data is in accordance with the pratical testing
- *STC (Standard Test Condition): Irradiance 1000W/m², Module Temperature 25±2°C, AM 1.5
- *Measuring uncertainity: ±3%, all the electrical characteristics such as Power, Im, Vm and FF are within ±3% tolerance.

MECHANICAL DATA

Solar cells	N-type Monocrystalline, Rectangular cells
Cells orientation	132 (6×22)
Module dimension	2384×1134×30 mm (With Frame)
Weight	33.5±1.0 kg
Glass	2.0 mm+2.0mm, High Transmission, AR Coated Heat Strengthened Glass
Junction box	IP 68, 3 diodes
Cables	4 mm ² ,350 mm (With Connectors)
Connectors*	MC4-EVO2 compatible

^{*}Please refer to regional datasheet for specified connector

ELECTRICAL CHARACTERISTICS | NMOT*

Maximum Power Pmax(Wp)	447.60	451.30	455.00	458.70	462.40	466.10	471.30	
Maximum Power Voltage Vmpp(V)	37.10	37.30	37.50	37.60	37.80	38.00	38.04	
Maximum Power Current Impp(A)	12.07	12.11	12.14	12.18	12.22	12.26	12.29	
Open Circuit Voltage Voc(V)	45.00	45.20	45.40	45.60	45.80	46.00	46.30	
Short Circuit Current Isc(A)	12.71	12.75	12.79	12.83	12.87	12.91	12.95	

*NMOT:Irradiance 800W/m²,Ambient Temperature 20°C,AM 1.5,Wind Speed 1m/s

TEMPERATURE RATINGS WORKING CONDITIONS

NMOT	44°C ±2°C	Maximum system voltage	1500 V DC
Temperature coefficient of Pmax	(-0.28±0.028)%/℃	Operating temperature	-40°C~+85°C
Temperature coefficient of Voc	-0.23%/℃	Maximum series fuse	30 A
Temperature coefficient of Isc	0.045%/℃	Front Side Maximum Static Loading	Up to 5400Pa
Refer.Bifacial Factor	(80±10)%	Rear Side Maximum Static Loading	Up to 2400Pa

Remark:Do not connect Fuse in Combiner Box with two or more strings in parallel connection

ELECTRICAL CHARACTERISTICS WITH 25% REAR SIDE POWER GAIN*

ELECTRICAL CHARACTERISTIC	CS WII	H 25%	REAR	SIDE F	OWER	GAIN	-
Front power Pmax/W	590	595	600	605	610	615	620
Total power Pmax/W	738	744	750	756	763	769	775
Vmp/V(Total)	39.90	40.10	40.30	40.50	40.70	40.90	41.10
Imp/A(Total)	18.48	18.55	18.61	18.67	18.73	18.80	18.86
Voc/V(Total)	47.80	48.00	48.20	48.40	48.60	48.80	49.00
Isc/A(Total)	19.63	19.69	19.76	19.82	19.88	19.94	20.00

Piece/Box

Piece/Container(40'HQ) 720

*Customized packaging is available upon request

PACKAGING CONFIGURATION*

- *Remark: Electrical data in this catalog do not refer to a single module and they are not part of the offer.
- They only serve for comparison among different module types.
- *Caution:Please be kindly advised that PV modules should be handled and installed by qualified people who have professional skills and please carefully read the safety and installation instructions before using our PV modules.

^{*}Bifacial Gain: The additional gain from the back side compared to the power of the front side at the standard test condition. It depends on mounting (structure, height, tilt angle etc.) and albedo of the ground.