



# **ZXMR-UHLDD132** Series

16BB HALF-CELL N-Type TOPCon Bifacial Double Glass Monocrystalline PV Module

565-590W

22.8%

0.40%

**POWER RANGE** 

**MAXIMUM EFFICIENCY** 

YEARLY DEGRADATION



12 YEARS PRODUCT WARRANTY





## **KEY FEATURES-**



## **Excellent Cells Efficiency**

MBB technology reduce the distance between busbars and finger grid line which is benefit to power increase.



## Anti PID

Ensured PID resistance through the quality control of cell manufacturing process and raw materials.



#### TIER 1

Global, Tier 1 bankable brand, with independently certified advanced automated manufacturing.



### **Bifacial Technology**

Up to 25% additional power gain from back side depending on albedo.



### **Better Weak Illumination Response**

More power output in weak light condition, such as haze, cloudy, and early morning.



#### **Adapt To Harsh Outdoor Environment**

Resistant to harsh environments such as salt, ammonia, sand, high temperature and high humidity environment.




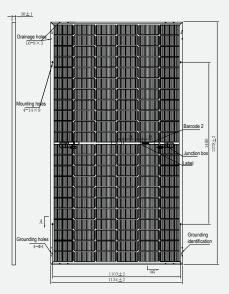
#### **Excellent Quality Managerment System**

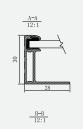
Warranted reliability and stringent quality assurances well beyond certified requirements.

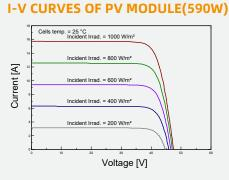


## **DIMENSIONS OF PV MODULE(mm)**

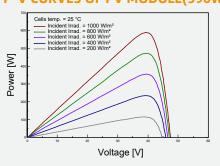








## P-V CURVES OF PV MODULE(590W)



**Back View** 

#### **ELECTRICAL CHARACTERISTICS | STC\***

Nominal Power Watt Pmax(W)*	565	570	575	580	585	590
Maximum Power Voltage Vmp(V)	38.60	38.80	39.00	39.20	39.40	39.60
Maximum Power Current Imp(A)	14.64	14.70	14.75	14.80	14.85	14.90
Open Circuit Voltage Voc(V)	46.50	46.70	46.90	47.10	47.30	47.50
Short Circuit Current Isc(A)	15.48	15.53	15.58	15.63	15.68	15.73
Module Efficiency (%)	21.9	22.1	22.3	22.5	22.6	22.8
well and the second of the sec						

<sup>\*</sup>The data above is for reference only and the actual data is in accordance with the pratical testing

## **MECHANICAL DATA**

Solar cells	N-type Monocrystalline
Cells orientation	132 (6×22)
Module dimension	2278×1134×30 mm (With Frame)
Weight	31.5±1.0 kg
Glass	2.0 mm+2.0mm, High Transmission, AR Coated Heat Strengthened Glass
Junction box	IP 68, 3 diodes
Cables	4 mm² ,350 mm (With Connectors)
Connectors*	MC4-EVO2 compatible

<sup>\*</sup>Please refer to regional datasheet for specified connector

#### **ELECTRICAL CHARACTERISTICS | NMOT\***

Maximum Power Pmax(Wp)	429.30	433.40	437.50	441.20	444.80	448.50
Maximum Power Voltage Vmpp(V)	36.20	36.50	36.70	36.80	37.00	37.20
Maximum Power Current Impp(A)	11.85	11.89	11.93	11.97	12.01	12.05
Open Circuit Voltage Voc(V)	44.10	44.30	44.50	44.60	44.80	45.00
Short Circuit Current Isc(A)	12.49	12.53	12.57	12.61	12.65	12.69

<sup>\*</sup>NMOT:Irradiance 800W/m²,Ambient Temperature 20°C,AM 1.5,Wind Speed 1m/s

#### **TEMPERATURE RATINGS**

W	OR	KII	NG	co	NI	TIC	10	NS

NMOT	44℃ ±2℃	Maximum system voltage	1500 V DC
Temperature coefficient of Pmax	(-0.28±0.028)%/°C	Operating temperature	-40°C~+85°C
Temperature coefficient of Voc	-0.23%/℃	Maximum series fuse	35 A
Temperature coefficient of Isc	0.045%/℃	Front Side Maximum Static Loading	Up to 5400Pa
Refer.Bifacial Factor	(80±10)%	Rear Side Maximum Static Loading	Up to 2400Pa

Remark: Do not connect Fuse in Combiner Box with two or more strings in parallel connection

#### **ELECTRICAL CHARACTERISTICS WITH 25% REAR SIDE POWER GAIN\***

					0,	
Front power Pmax/W	565	570	575	580	585	590
Total power Pmax/W	706	713	719	725	731	738
Vmp/V(Total)	38.70	38.90	39.10	39.30	39.50	39.70
Imp/A(Total)	18.25	18.32	18.38	18.45	18.51	18.58
Voc/V(Total)	46.60	46.80	47.00	47.20	47.40	47.60
Isc/A(Total)	19.30	19.35	19.42	19.48	19.55	19.61

<sup>\*</sup>Bifacial Gain: The additional gain from the back side compared to the power of the front side at the standard test condition. It depends on mounting (structure, height, tilt angle etc.) and albedo of the ground.

#### **PACKAGING CONFIGURATION\***

Piece/Box	36
Piece/Container(40'HQ)	720

<sup>\*</sup>Customized packaging is available upon request.

Front View

<sup>\*</sup>Remark: customized frame color and cable length available upon request

<sup>\*</sup>STC (Standard Test Condition): Irradiance 1000W/m², Module Temperature 25±2°C, AM 1.5
\*Measuring uncertainity: ±3%, all the electrical characteristics such as Power, Im, Vm and FF are within ±3% tolerance.

 $<sup>\</sup>hbox{^*Remark:} \hbox{Electrical data in this catalog do not refer to a single module and they are not part of the offer.}$ 

They only serve for comparison among different module types.

<sup>\*</sup>Caution:Please be kindly advised that PV modules should be handled and installed by qualified people who have professional skills and please carefully read the safety and installation instructions before using our PV modules.

O Add: 1#, Zhixi Industrial Zone, JintanJiangsu 213251, P.R. China 📞 Tel: +86 519 6822 0233 🖂 E-mail: info@znshinesolar.com